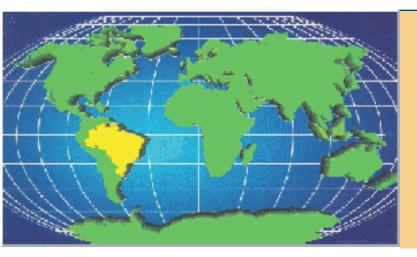
GenderInSITE

Gender in science, innovation, technology and engineering



Gender Equality in Science and Technology in Brazil: Assessing the Knowledge Society

> Alice Abreu, Director Prof. Em. UFRJ

Gender Summit 08 North and Latin America Mexico City, 28th and 29th April 2016

Brazil: Inputs

- Three decades of democracy
- Rights of women fully recognized in the Federal Constitution:
 - 1967 total equality in public sphere and measures against discrimination in the labour force;.
 - 1988 expands this equality to all spheres, including the family, with recognition of different types of family and the abolishment of the father single authority (*patrio poder*).
- Important demographic changes less children, monoparental families. Women as breadwinners

GenderInSITE

- Advances in poverty reduction, social programs affecting women directly : 52% of properties in "My House My life", 72% of land distributed in the land reform program and 93% of cards for the cash transfer program "Bolsa Familia" are held by women
- Health indicators also show progress (higher life expectancy, lower infant mortality; strong decrease in fertility rates). Public health system with universal coverage and a special program for women health; although great inequality of access persists with a strong private health service.
 Gender INSITE

Participation in labour market: increased participation, robust legislation, but even so great differences in pay and polarization of occupations

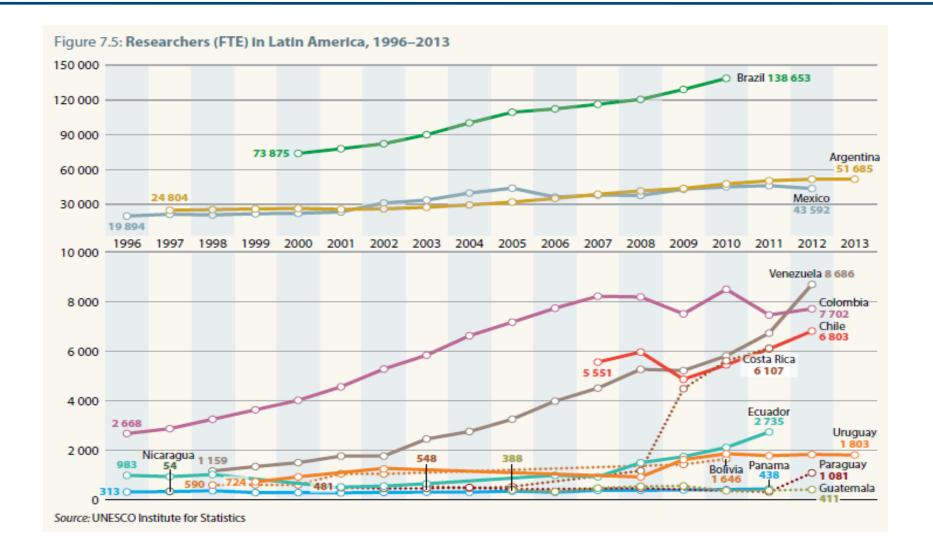
Private sector and decision making positions still a male preserve

- Congress and politics weakest area, low participation in congress both a lower house and Senate.
- Education: greatest progress, women are the majority at all levels, even in university. But concentrated in certain disciplines.

Outputs % of women in occupational catgories

Occupational categories - 2012	
Worker in formal sector (with work contract)	38,4
Military	4,3
Civil Servant (special statutes)	60,9
Workers without formal work contract	34,2
Domestic worker with formal work contract	87,1
Domestic worker without formal work contract	94,4
Self employed	31,7
Employer	28,8
Production worker for self consumption	54,7
Construction worker for own use	10,3
Unpaid worker	59,0
Total	42,4
	3,

FTE Researchers in LAC

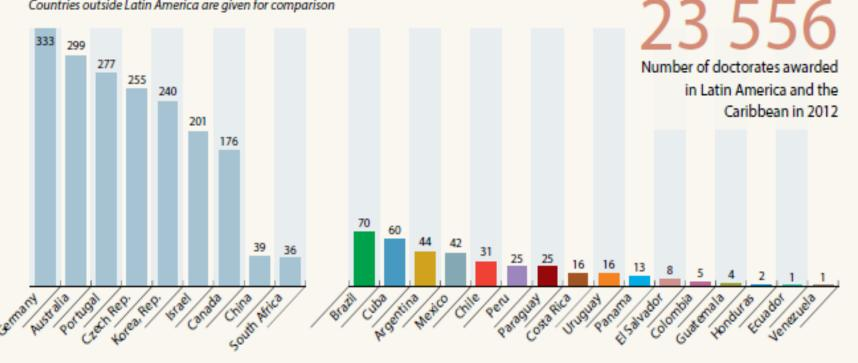


GenderInSITE

PhD Graduates per million inhabitants

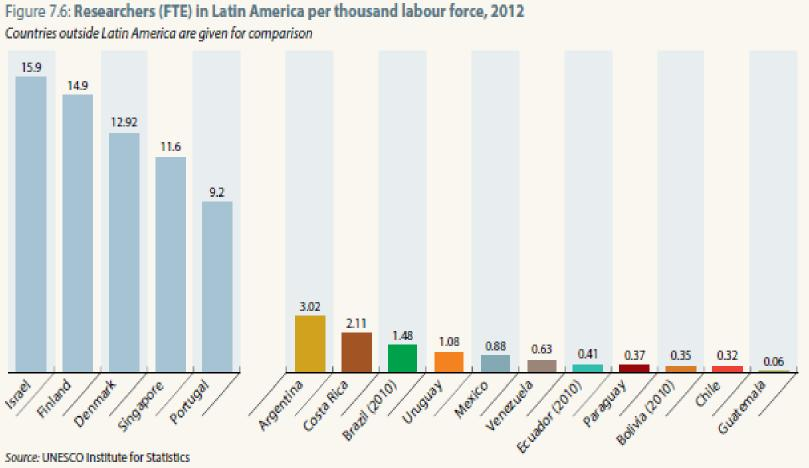
Brazil has the most PhD graduates per million inhabitants in Latin America

PhD graduates per million inhabitants, 2012 Countries outside Latin America are given for comparison



GenderInSITE

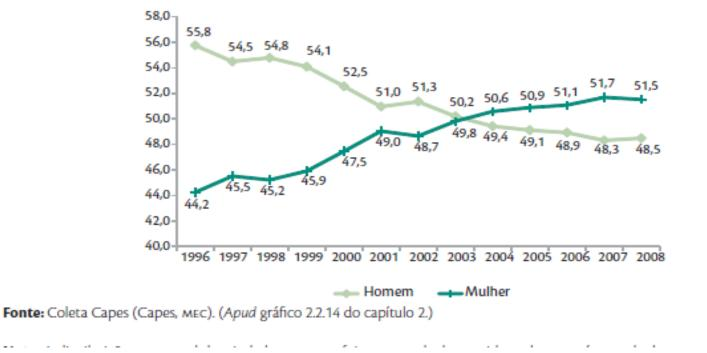
FTE Researchers per million inhabitants



Gendennon

PhD Titles Granted by Sex Brazil 1996-2008

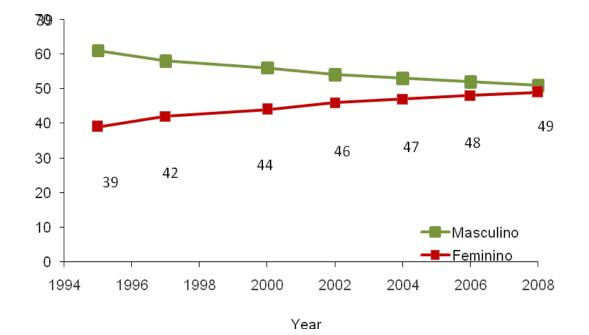
Gráfico 1.19. Distribuição dos doutores titulados no Brasil por sexo, 1996-2008



CGEE Doutores 2010

GenderInSITE

CNPq Census of Research Groups Brazil - Researchers by Sex – 1995-2008



Data for 2010 and 2014 show women are now 50% of researchers

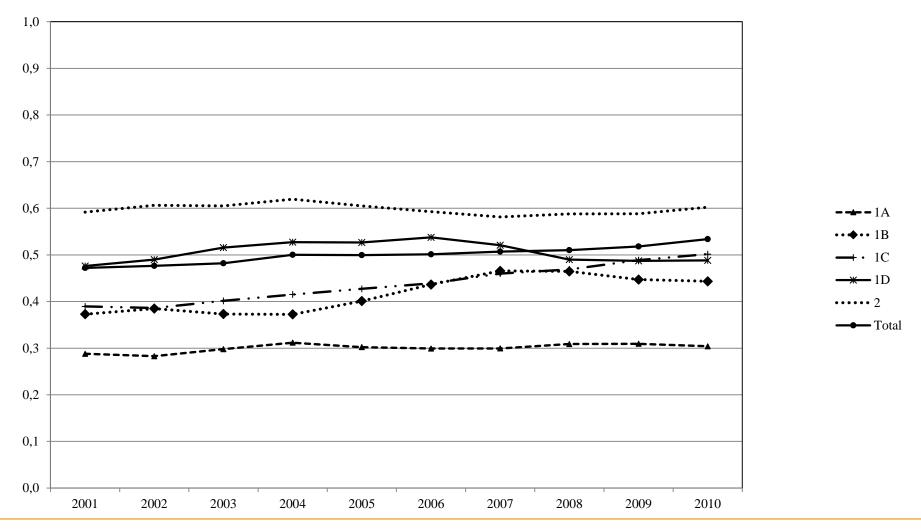
GenderInSITE

CNPq Census of Research Groups Brazil - % of Women by Scientific Area - 2008

Scientific Area	% of Women	% Women
		Leaders
TOTAL	48,89	44,52
Engineering & Computer Sc.	27,31	21,90
Exact and Earth Sciences	33,73	28,21
Agrarian Sciences	37,86	32,29
Applied Social Sciences	47,69	44,20
Biological Sciences	53,29	51,26
Human Sciences	59,27	55,44
Health Sciences	60,40	56,37
Art and Linguistics	66,46	66,49

GenderInSITE

CNPq * Brazil 2001-2008 * Senior Research Fellowships by Categories



GenderInSITE

Thank you

GenderInSITE www.genderinsite.net

aabreu@genderinsite.net

